Powering Progress



My Background: Sensing, modeling, simulation and control of complex systems in multi-hazard environments

My areas of R&D: Aug. 1983- Dec. 1997

- Control of helicopters subject to disturbances and uncertainties (1983-1985)
- Flight & Fire Control System with Rockwell Int'l tested in Germany by Messerschmidt and adapted as the pilot's assistant for the Advanced Euro Fighter (1987-1990)
- Evasive maneuvering against multiple pursuers with countermeasures (1990-1993)
- Real-time system identification, disturbance rejection and optimal control (1992-1998):
 - Control of a damaged F-15 (with McDonnell Douglas and NASA; 1995-1996)
 - Parameter est. and control of antiskid braking system for an MD-90 (1997-98)
 - Improved models and controls for crystal growth (with MEMC, 1993-95)
- Modeling, simulation and optimization of DoD's large-scale air transport operations; Mobility Analysis Support System (USAF's Air Mobility Command (AMC) and the US Transportation Command; 1992-1997)
- IVHS/ITS: Urban traffic monitoring, prediction, and management (with MODoT, SEI, ... 1993-1998) →

My Background: Sensing, modeling, simulation and control of complex interdependent systems in multi-hazard environments

EPRI: Jan. 1998 – February 2003

- EPRI/DoD Complex Interactive Networks Initiative: To address secure operations & management of our national critical infrastructures (1998-2001)
 - Initiated and led systems-based R&D toward the smart self-healing electric power grid and the development
 of more than 24 advanced technologies to enhance the security of our national critical infrastructures.
 - Led strategic research in modeling, simulation, optimization, and adaptive control of national infrastructures for energy, telecommunication, transportation, and finance.
- Directed R&D in Infrastructure Security, Grid Operations and Planning, Risk and Policy Assessment and Energy Markets (Oct 2001-Feb 2003)

UofM: March 2003 – present


- CTO/CISO/Strategist/Board Function: Technology scanning, mapping, and valuation to identify new science and technology-based opportunities that meet the needs and aspirations of today's consumers, companies and the broader society. This thrust builds coherence between short- and longer-term R&D opportunities and their potential impact.
- Global Transition Dynamics to enhance resilience, security and efficiency of complex dynamic systems. These systems include interdependent national critical infrastructures for energy, computer networks, communications, transportation and economic systems.→

A personal observation on electrification and societal transformation



My father Dr. Mohammad Shafi Amin at the Mayo Clinic (pictured in Lake City, Minnesota on January 2, 1952)





My Mom Mrs. Nahid Loghman Adham (passport picture to go to Sorbonne, May 1946)



My Mom and me, Nov. 1961






Near Persepolis, Iran, age 8, March 1970



Rural electrification and societal development



Rural electrification outside of Tabriz, Iran Massoud Amin at age 11, June 1973



© Regents of the University of Minnesota. All rights reserved worldwide. No part of this presentation may be reproduced in any form without prior authorization. Minnesota, January 2005 http://central.tli.umn.edu/amin/MN_Mag_Amin.pdf

Globally Interlocked Dynamics: Understanding the Full Impacts of Decision Pathways



- To unfold the full potential of social progress requires an integrated understanding of the mail dimensions of social development, their underpinnings, and the role of science and technology.
- Goal: To target our constrained development resources to maximize benefit and minimize unintended consequences

Context: Mega Cities with 10 Million People (1998):

Increasing demands/stress on lifeline Infrastructures





- By 2020, more than 30 mega cities* in the now less-developed world
- By 2050, nearly 60 such cities
- World's electricity supply will need to triple by 2050 to keep up with demand, necessitating nearly 10,000 GW of new generating capacity

Note: * Mega city 10 million population or greater Update: There are over 47 Mega Cities already (2019) https://en.wikipedia.org/wiki/Megacity



Context and the Global Macro-Environment: Cities with 10 million people



By 2020, more than 30 mega cities* in the now lessdeveloped world. By 2050, nearly 60 such cities.



• World's electricity supply will need to triple by 2050 to keep up with demand, necessitating nearly 10,000 GW of new generating capacity.

The Energy Gap



- Half the world's population subsists on agrarian or lower levels of energy access, and
- Their population density generally exceeds the carrying capacity of their environment





Satellite picture of the earth at night



Global Technology Diffusion



June 2006



© Regents of the University of Minnesota. All rights reserved worldwide. No part of this presentation may be reproduced in any form without prior authorization.

Guangdong Science Center --China Opened 2008







Macroeconomic Rationale

1. Endogenous growth models - theoretical support for domestic technology creation

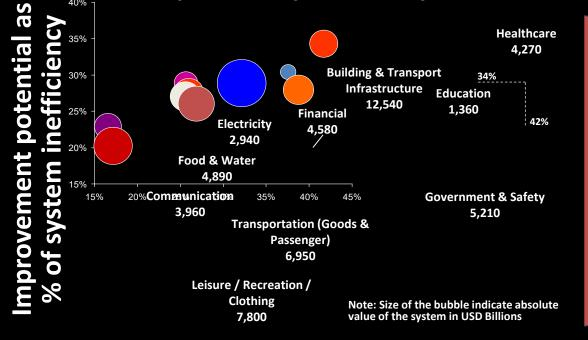
- 2. Y = f(R, K, H), where:
 - Y = GDP
 - R = R&D
 - K = physical capital
 - H = human capital
- <u>GDP growth</u>: a) Velocity and proportion of R, K, H, and
 b) available and affordable energy: determinants of success



Assessment of relative benefit/impact	Coel	Cool w/CCS*	Natural Gas	Nuclear	Hydro	Wind	Biomoss	Geothermal	Salar Photovoltaic
Construction cost New plant construction cost for an equivalent amount of generating capacity				\bigcirc					\bigcirc
Electricity cost Projected cost to produce electricity from a <i>new</i> plant over its lifetime									\bigcirc
Land use Area required to support fuel supply and electricity generation							\bigcirc	\bigcirc	
Water requirements Amount of water required to generate equivalent amount of electricity	\bigcirc	\bigcirc		\bigcirc			\bigcirc		
CO ₂ emissions Relative amount of CO ₂ emissions per unit of electricity	\bigcirc						\bigcirc		
Non-CO ₂ emissions Relative amount of air emissions other than CO ₂ per unit of electricity	\bigcirc	\bigcirc						\bigcirc	
Waste products Presence of other significant waste products	\bigcirc	\bigcirc						\bigcirc	
Availability Ability to generate electricity when needed						\bigcirc			\bigcirc
Flexibility Ability to quickly respond to changes in demand						\bigcirc		\bigcirc	\bigcirc
CCS: corbon capture and storage	More Fo	vorable	←0	-0-	_0-	-0-	→	Less Fa	vorable

Economists estimate, that all systems carry inefficiencies of up to \$15 Tn, of which \$4 Tn could be eliminated

Analysis of inefficiencies in the planet's system-of-systems



System inefficiency as % of total economic value

Global economic value of

System-of-	\$54 Trillion
systems	100% of WW 2008 GDP
Inefficiencies	\$15 Trillion 28% of WW 2008 GDP
Improvement	\$4 Trillion
potential	7% of WW 2008 GDP

How to read the chart:

For example, the Healthcare system's value is \$4,270B. It carries an estimated inefficiency of 42%. From that level of 42% inefficiency, economists estimate that ~34% can be eliminated (= 34% x 42%).

Holistic Modeling: Korsten & Seider 2010 This chart shows 'systems' (not 'industries') Source: IBM economists survey 2009; n= 480

Conflict and Leadership:

"Effective leaders are also highly skilled negotiators... Human interaction creates conflict, adding strong minded, intelligent people to business and technology amplifies this conflict. The key is how to use it as an opportunity for leadership, which begins from within and fundamentally depends on values like courage, decency, honesty, empathy, care. Those values are independent of the course we choose in life. They apply to whatever position we hold and in whatever situations we may be. Conflict can provide stimuli for positive change. It is a point of bifurcation with potential options and new opportunities. If you aspire to leadership, know the road ahead, park your ego at the door, and cultivate a quiet mind. Humility is fundamental."

-- Massoud Amin, "Conflict Friendly Waters," Technological Leadership Magazine, pp. 9-10, Spring/Summer 2007, <u>http://www.cdtl.umn.edu/publications/121233.pdf</u>



Resilience:


Precursor Detection for Situational Awareness and Proactive Actionable Intelligence

Fast modeling, and high-confidence look-ahead simulation, and validation of Complex Dynamical Systems



Saving systems from collapse in Multi-hazard environments: The Case of the Missing Wing (1983-97)


Believe it or not, this one made it back! This F-15, with half its wing missing, is a good example of what is currently considered an "untiyable" aircraft. However, the pilot's success in bringing it home helped to inspire a new program at Aeronautical Systems Division's Flight Dynamics Laboratory almed at enabling luture lighter pilots to Ily aircraft with severely damaged control surfaces. The pilot of this F-15 configured in unusual ways the control surfaces that were still working to company sate for the damaged wing. The FOL program will make this "survivors" reaction automatic to the aircraft. Therefore, flying a damaged aircraft will be much easier on the pilot. Through a self-repairing flight control system nearing development, a consulerized "brain" will automatically reconfigure such surfaces as rudders. flaperons, and allerons to compensate for grave damage to essential living surfaces, according to FDL.



Only smart work by the pilot and the unique combination of Interworking control surfaces on the F-15 brought this one back alive. With old-tashioned conventional allerons and horizontal stabilizer, it couldn't have happened.



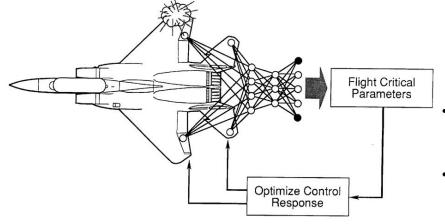
NASA/MDA/WU IFCS: NASA Ames Research Center, NASA Dryden, Boeing Phantom Works, and Washington University in St. Louis.





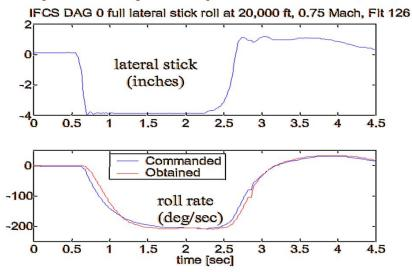
EEE Advancing Technology for Humanity

Goal: Optimize controls to compensate for damage or failure conditions of the aircraft



NASA/MDA/WU IFCS

Intelligent Flight Control System: Example – complete hydraulic failure (1997)



Accomplishments in the IFCS program

- The system was successfully test flown on a test F-15 at the NASA Dryden Flight Research Center:
 - Fifteen test flights were accomplished, including flight path control in a test flight envelope with supersonic flight conditions.
- Maneuvers included 4g turns, split S, tracking, formation flight, and maximum afterburner acceleration to supersonic flight.
- Stochastic Optimal Feedforward and Feedback Technique (SOFFT) continuously optimizes controls to compensate for damage or failure conditions of the aircraft.
- Flight controller uses an on-line solution of the Riccati equation containing the neural network stability derivative data to continuously optimize feedback gains.
- Development team: NASA Ames Research Center, NASA Dryden Flight Research Center, Boeing Phantom Works, and Washington University. NASAMDAWU IFCS

Self-healing Grid (1998-present)

Building on the Foundation:

- Anticipation of disruptive events
- Look-ahead simulation capability
- Fast isolation and sectionalization
- Adaptive islanding
- Self-healing and restoration

Critical System Dynamics and Resilience Capabilities

- Anticipation of disruptive events
- Look-ahead simulation capability
- Fast isolation and sectionalization
- Adaptive islanding

re-sil-ience, noun, 1824:
The capability of a strained body to recover its size and shape after
deformation caused especially by compressive stress;
An ability to recover from or adjust easily to misfortune or change

Self-healing and restoration

Resilience enables "Robustness": A system, organism or design may be said to be "robust" if it is capable of coping well with variations (internal or external and sometimes unpredictable) in its operating environment with minimal damage, alteration or loss of functionality.



Smart Grids... Decades in the Making

- Self-Healing Grid (May 1998- Dec. 2002)
 - 1998-2002: EPRI/DOD Complex Interactive Networks/Systems Initiative (CIN/SI):
 - 108 professors and over 240 graduate students in 28 U.S. universities funded, including Carnegie Mellon, Minnesota, Illinois, Arizona St., lowa St., Purdue, Harvard, MIT, Cornell, UC-Berkeley, Wisconsin, RPI, UTAM, Cal Tech, UCLA, and Stanford.
 - 52 utilities and ISO (including TVA, ComEd/Exelon, CA-ISO, ISO-NE, etc.) provided feedback; 24 resultant technologies extracted.
- Intelligrid (2001-present): EPRI trademarked
- Smart Grid: Final name adopted at EPRI and DOE



Definition: Smart Self-Healing Grid

Source: Massoud Amin, "Toward a Secure and Smart Self-Healing Grid," presentation to the Strategic Science & Technology EPRI Research Advisory Committee (RAC), Tuesday, January 27, 1998 page 5 at http://massoud-amin.umn.edu/presentations/CINSI_01-27-1998_RAC.pdf

• What is a <u>Smart Self-healing grid?</u>

The term "smart grid" refers to the use of computer, communication, sensing and control technology which operates in parallel with an electric power grid for the purpose of enhancing the reliability of electric power delivery, minimizing the cost of electric energy to consumers, and facilitating the interconnection of new generating sources to the grid.

- What are the power grid's emerging issues? They include
 - 1) integration and management of DER, renewable resources, and "microgrids";
 - 2) use and management of the integrated infrastructure with an overlaid sensor network, secure communications and intelligent software agents;
 - 3) active-control of high-voltage devices;
 - 4) developing new business strategies for a deregulated energy market; and
 - 5) ensuring system stability, reliability, robustness, security and efficiency in a competitive marketplace and carbon constrained world.



EPRI/DOD Complex Interactive Network/Systems Initiative (1998-2002) Self-healing Grid and Network-centric Objective Force

Complex interactive networks:

- Energy infrastructure: Electric power grids, water, oil and gas pipelines
- Telecommunications: Information, communications and satellite networks
- Transportation and distribution networks
- Energy markets, banking and finance



108 professors and over 240 graduate students in 28 U.S. universities were funded: Over 420 publications, and 24 technologies extracted, in the 3-year initiative

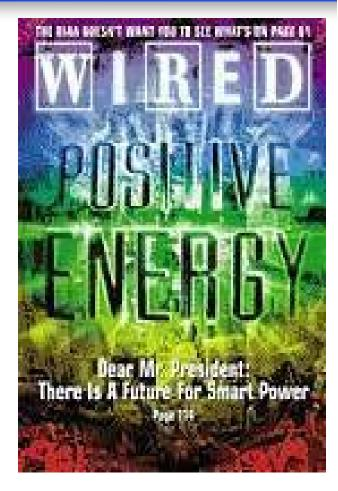
Goal: Develop tools that enable secure, robust and reliable operation of interdependent infrastructures with distributed intelligence and self-healing abilities



Smart Grids: Two Decades in the Making "... not to sell light bulbs, but to create a network of technologies and services that provide illumination..."

Smart Grid... "The best minds in electricity R&D have a plan: **Every node in the power network** of the future will be awake, responsive, adaptive, pricesmart, eco-sensitive, real-time, flexible, humming - and interconnected with everything else."

> -- The Energy Web, Wired Magazine, July 2001 http://www.wired.com/wired/archive/9.07/juice.html





Energy Independence and Security Act

- Passed by U.S. Congress in 2007.
- "It is the policy of the United States to support the modernization of the Nation's electricity transmission and distribution system ... that can meet future demand growth and to achieve each of the following, which together characterize a Smart Grid:
 - Increased use of digital information and controls technology to improve reliability, security, and efficiency of the electric grid.
 - Dynamic optimization of grid operations and resources, with full cyber-security..."



Power of Smart Resilient Networks: The Integrated Grid

- The Electricity Industry is in the midst of profound change.
- The Dynamic, Secure, Electronic grid systems are needed for precise control and 2-way power flow.
- Grid Performance Criteria requires a fully integrated grid with full substation microgrids.





The Infrastructure Challenge

Will today's national and local infrastructure systems be left behind as a relic of the 20th century, or become the critical infrastructure supporting the digital society, a self-healing infrastructure?



Smart Grid: Integrate Dispersed Energy Sources into a Modern Grid to Provide Energy to Centers of Demand

Recommendations for moving to energy systems to meet demand of tomorrow

• Build a stronger and smarter electrical energy infrastructure

- Transform the Network into a Smart Grid
- Develop an Expanded Transmission System
- Develop Massive Electricity Storage Systems

Break our addiction to oil by transformir transportation

– Electrify Transportation: Plug-In Hybrid Electric Vehicles

Develop and Use Alternative Transportation Fuels

Green the electric power supply

Expand the Use of Renewable Electric Generation

- Expand Nuclear Power Generation
- Capture Carbon Emissions from Fossil Power Plants

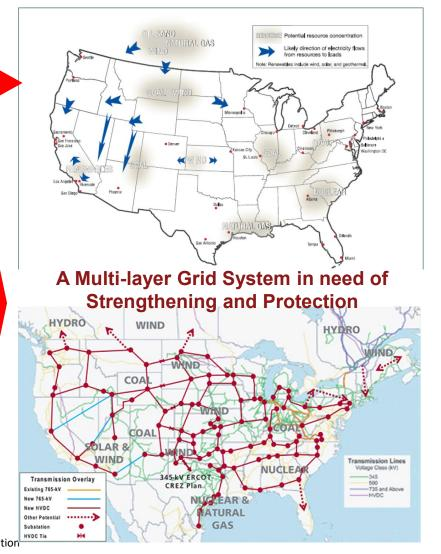
Increase energy efficiency

Source: Massoud Amin's Congressional briefings on March 26 and Oct. 15, 2009

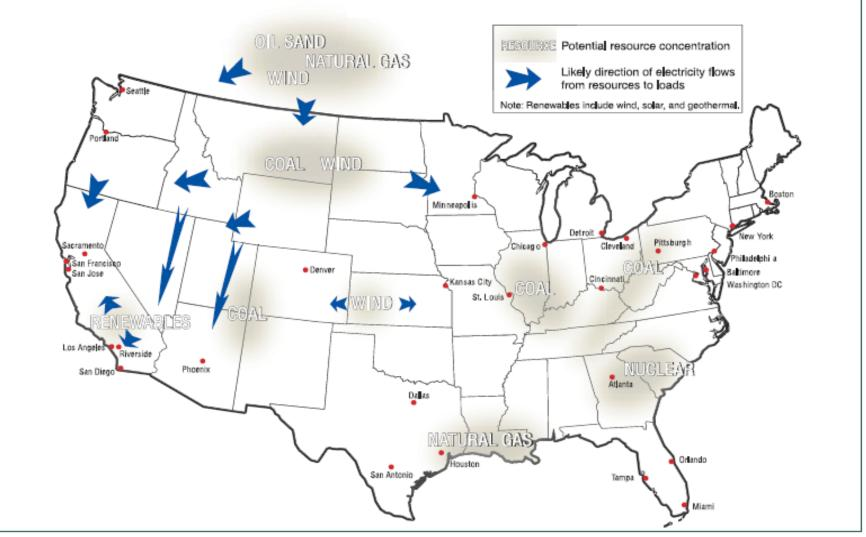


© Regents of the University of Minnesota. All rights reserved worldwide. No part of this presentation may be reproduced in any form without prior authorization

Emerging Supply and Demand Patterns

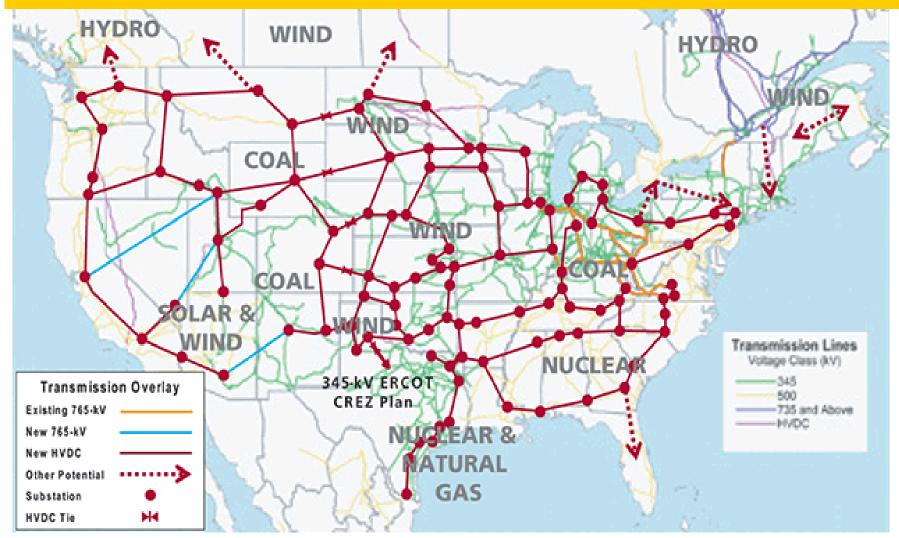


Emerging Supply and Demand Patterns



Map adapted from the U.S. DOE National Electric Transmission Congestion Study

A Multi-layer Grid System in need of Strengthening and Protection





Map adapted from the U.S. DOE National Electric Transmission Congestion Study

© Regents of the University of Minnesota. All rights reserved worldwide.

No part of this presentation may be reproduced in any form without prior authorization.

Smart Grids: What are we working on at the University of Minnesota?

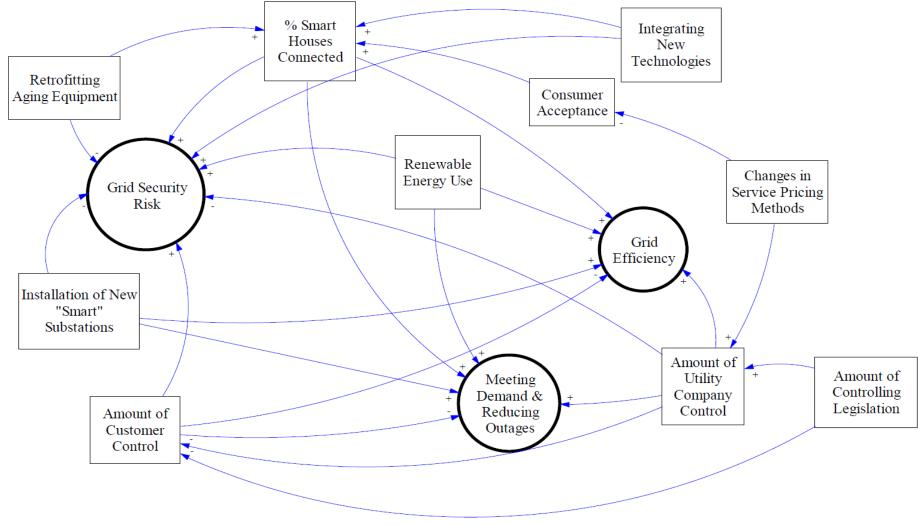
- Integration and optimization of storage devices and PHEVs with the electric power grid
- Grid agents as distributed computer
- Fast power grid simulation and risk assessment
- Security of cyber-physical infrastructure: A Resilient Real-Time System for a Secure & Reconfigurable Grid
- Security Analyses of Autonomous Microgrids: Analysis, Modeling, and Simulation of Failure Scenarios, and Development of Attack-Resistant Architectures

University of Minnesota Center for Smart Grid Technologies (2003-present)

Faculty: Professors Massoud Amin and Bruce Wollenberg (retired) PhD Candidates/RA and Postdocs: Sara Mullen (Phd'09), Anthony Giacomoni (PhD'11), Jesse Gantz (MS'12), Laurie Miller (PhD'13), Vamsi Parachuri (part-time PhD candidate, full-time at Siemens), Trung Ha (Cummins Power Gen.) PI: Massoud Amin, Support from EPRI, NSF, ORNL, Honeywell and SNL



Smart Grid Interdependencies *Security, Efficiency, and Resilience*



No part of this presentation may be reproduced in any form without prior authorization

Smart Grid U™

- Goal: transform the University of Minnesota's Twin Cities' and the Morris campuses into *SmartGridU*.
 - Develop system models, algorithms and tools for successfully integrating the components (generation, storage and loads) within a microgrid on the University of Minnesota campus.
 - Conduct "wind-tunnel" data-driven simulation testing of smart grid designs, alternative architectures, and technology assessments, utilizing the University as a living laboratory.
 - Roadmap to achieve a "net zero smart grid" at the large-scale community level – i.e., a self contained, intelligent electricity infrastructure able to match renewable energy supply to the electricity demand.



Smart Grid U™

- Lessons learned and key messages:
 - -Consider all parts together (Holistic Systems approach)
 - -Focus on Benefits to Cost Payback
 - -Remove deficiencies in foundations
 - -The University as a Living laboratory
 - -Education and Research \rightarrow Implement new solutions
- Consumer engagement critical to successful policy implementation to enable end-to-end system modernization
- If the transformation to smart grid is to produce real strategic value for our nation and all its citizens, our goals must include:
 - Enable every building and every node to become an efficient and smart energy node.



Examples: Pivotal and Emerging Technologies

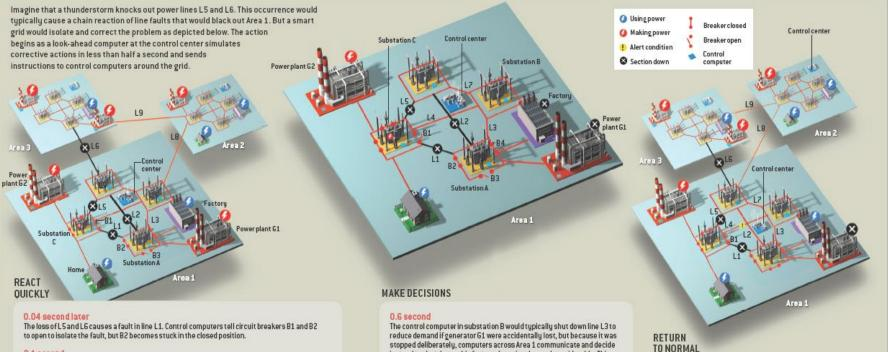
- 1. Energy storage
- 2. Microgrids
- 3. Cyber-Physical Security
- 4. Advanced Controls with Secure Communications
 - Operating Platform Advanced EMS/DMS
 - Sensors, Monitoring, and Diagnostics
 - Smart Breakers
- 5. From Smart Cities to Smart Buildings.... And In-home Technologies
 - Smart homes and Demand Response

The next phase of power grid evolution is managing demand through consumers as part of a well-managed, secure, and smarter grid



Smart Self-Healing Grid

THE SOLUTION: A SMART GRID THAT HEALS ITSELF



0.1 second

Power generator 61 automatically accelerates to meet demand from the loss of 62 caused by problems on lines L 5 and L1. 61 also accelerates to attempt to keep line voltage throughout Area 1 at the required 60 hertz (cycles per second).

0.4 second

The control computer-simulator in substation A tells breaker B3 to open to protect the substation against damage from excessive current flow through it. B3 opens, shutting down line L2. G1 accelerates further to compensate.

0.5 second

The control center shuts down generator G1 to prevent damage to it from excessive acceleration.

reduce demand if generator G1 were accidentally lost, but because it was stopped deliberately, computers across Area 1 communicate and decide instead to shut down a big factory, lowering demand considerably. This action reduces the mismatch between generation and demand so critical functions such as streetlights and hospitals can stay powered.

10 seconds

After several seconds, however, the substation B computer detects that the voltage there is beginning to oscillate beyond safe tolerances because the mismatch is still significant, threatening to damage equipment onlines L3, L4 and L7. Rather than shutting down those lines (the old-fashioned response), the area computers change control of generator G2 to manual, advising human operators at the Area 1 control center to raise generation or reduceload. They do some of both.

60 seconds

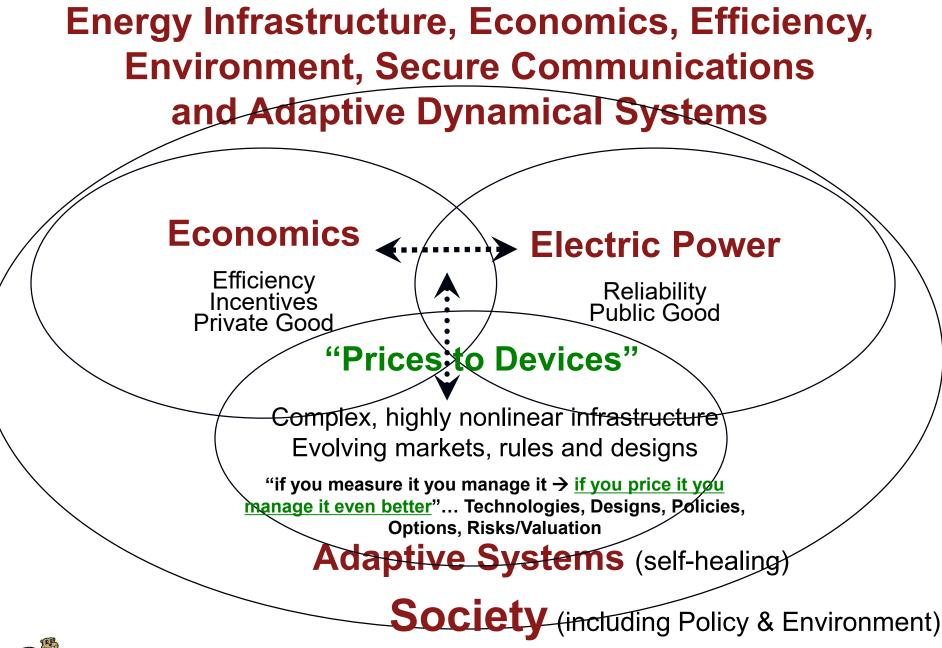
Lines L3, L4 and L7 have been spared, but L4 is becoming overloaded. Human operators in the Area 2 control center communicate via satellite to operators in the Area 2 control center, asking for help. Operators in Area 2 send power over line L8; they also instruct the control computers in their sector to modify power flows slightly to compensate for the sudden export. Once road crews fix damaged lines L5 and L6, the computers will bring L1 and power plant G1 back into service. Power in the three areas returns to normal flow.



© Regents of the University of Minnesota. All rights reserved worldwide.

"Preventing Blackouts," Amin & Schewe, Scientific American, May 2007

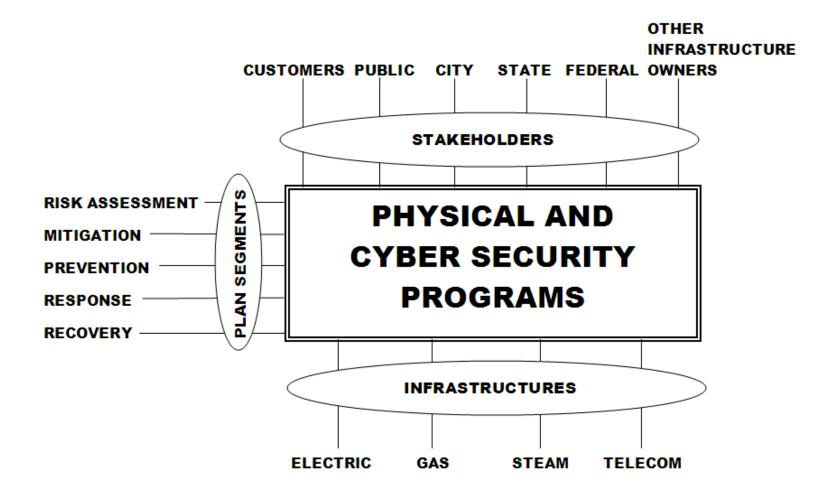
No part of this presentation may be reproduced in any form without prior authorization



Cybersecurity Changing Risks Cyberspace Cyber Activism Cyber Insurance Cyber War Cyberattack **Cyber-Alert Cyber Bullying Cyber-ethics** Cyber crime **Cyber FININT** Cyberpower Cybersecurity **Cyber-Commerce Cyber Espionage Cyber Law Cyber Communication**

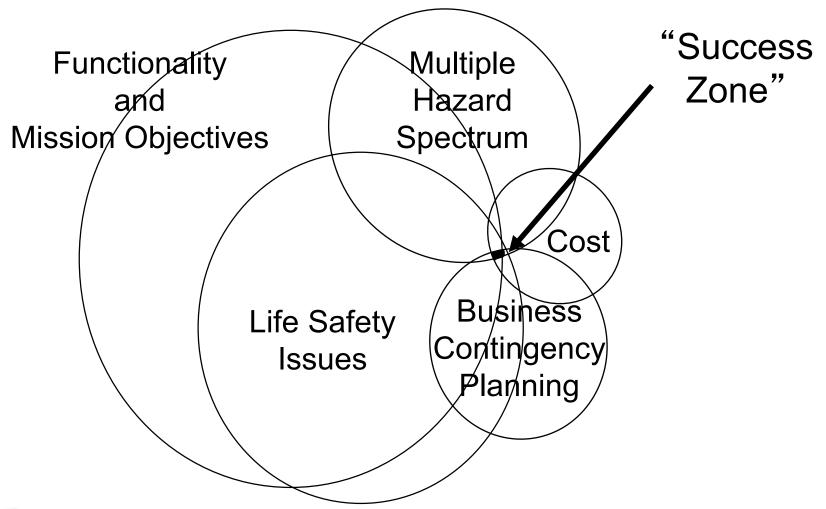


CIP programs in the industry





Real world solutions may be elusive





I-35W bridge

ust after 6:00 p.m. on Aug. 1, Prof. Massoud Amin was at work in his office on the University of Minnesota's West Bank, where he heard and watched the unthinkable happen—the collapse of the

I-35W bridge about 100 yards away.

"As an individual, it was shocking and very painful to witness it from our offices here in Minneapolis," says Amin, director of the Center for the Development of Technological Leadership (CDTL) and the H.W. Sweatt Chair in Technological Leadership. Amin also viewed the tragedy from a broader perspective as a result of his ongoing work to advance the security and health of the nation's infrastructure.

In the days and weeks that followed, he responded to media inquiries from the BBC, Reuthers, and the CBC, keeping his comments focused on the critical nature of the infrastructure. He referred reporters with questions about bridge design, conditions, and inspections to several professional colleagues, including Professors Roberto Ballarini, Ted Galambos, Vaughan Voller, and John Gulliver in the Department of Civil Engineering and the National Academy of Engineering Board on Infrastructure and Constructed Environment.

For Amin, Voller, and many others, the bridge collapse puts into focus the importance of two key issues—the tremendous value of infrastructure and infrastructure systems that help make possible indispensable activities such as transportation, waste disposal, water, telecommunications, and electricity and power, among many others, and the search for positive and innovative ways to strengthen the infrastructure.










To improve the future and avoid a repetition of the past:

Sensors built in to the I-35W bridge at less than 0.5% total cost by TLI alumni















EPRI's Reliability Initiative-- Sample Screen of Real-time Security Data Display (RSDD)

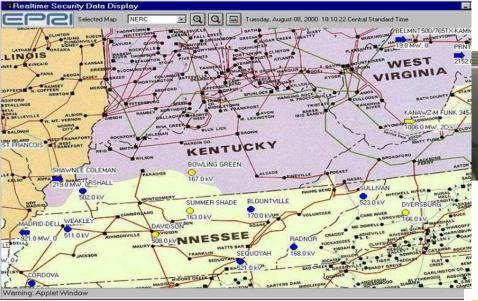


Image: Construction of the set o

Fast Power Systems Risk Assessment

Doctoral Dissertation: Laurie Miller (June 2005-present) ORNL contract, the U of MN start-up fund (2005-2008), and NSF grant (2008-2009), PI: Massoud Amin




Connection Machine 2: \$5 million in 1987, only a few dozen made



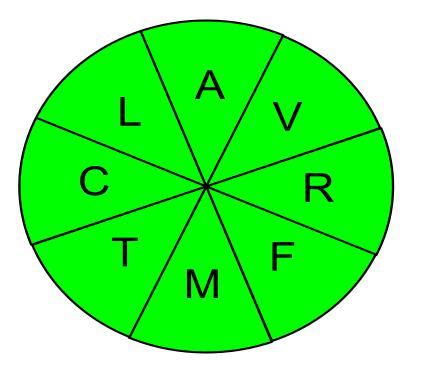
NVIDIA Tesla C870: \$1300 in 2009, over 5 million sold

Fast Power Grid Simulation



• Use Nvidia GeForce GPU card to gain 15 times faster power flow calculation on PC (Laurie Miller)

Situation Awareness Tool (SAT)



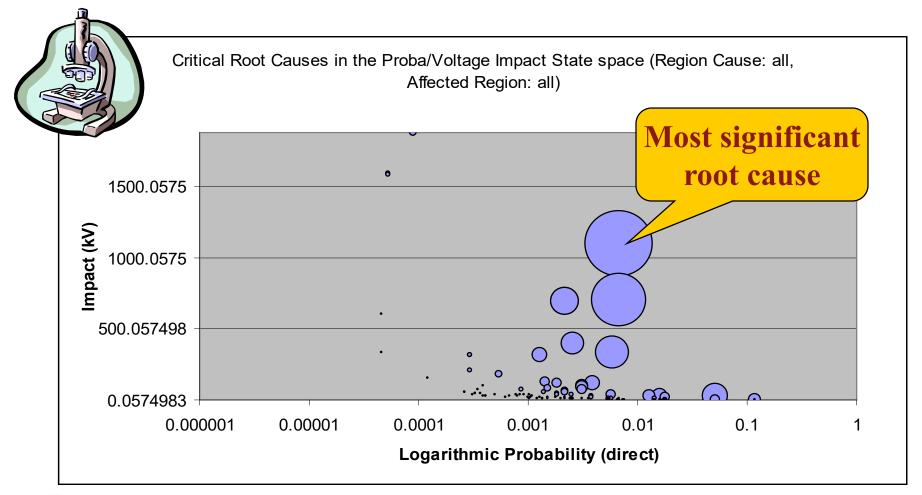
No "Telemetry" Data Data Value Nominal Data Value Approaching Warning Data Value in Warning Range Data value Returned to Normal

- A ACE
- L Deviation from Forecasted Load
- C Reserve Real-power Capacity
- V Voltage Deviation from Normal
- R Reserve Reactive-power Capacity
- M Text Message
- T Transmission Constraint
- F Frequency



© Regents of the University of Minnesota. All rights reserved worldwide. No part of this presentation may be reproduced in any form without prior authorization. Source: NERC

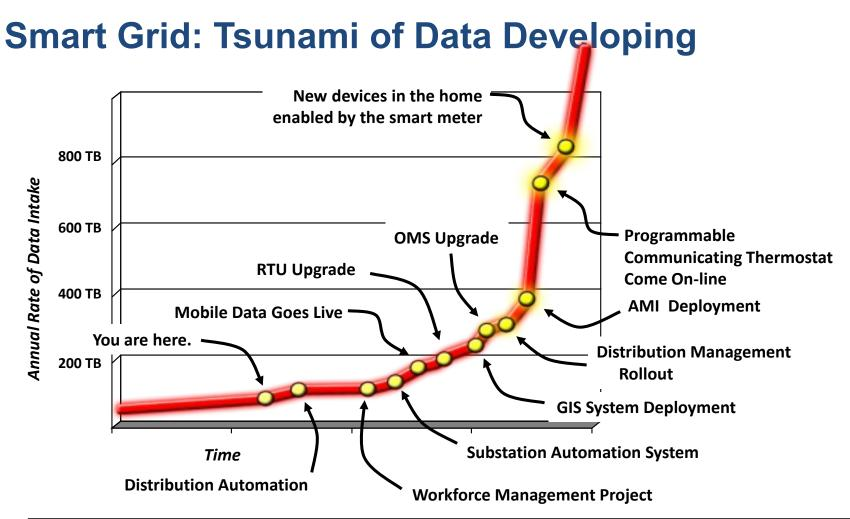
Example of In Depth Analysis: Critical Contingency Situations





© Regents of the University of Minnesota. All rights reserved worldwide.

No part of this presentation may be reproduced in any form without prior authorization.



Tremendous amount of data coming from the field in the near future - paradigm shift for how utilities operate and maintain the grid



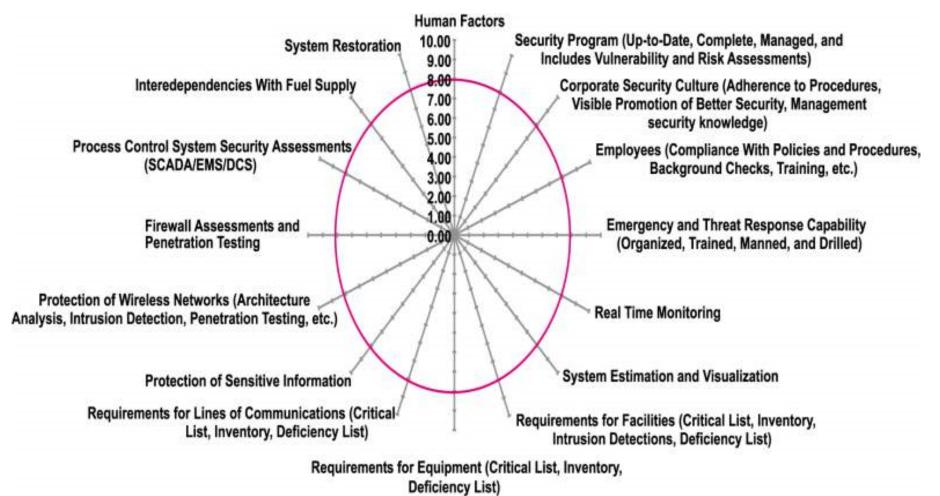
Prioritization: Security Index

General	Corporate culture
	Security Program
	Employees
	Emergency and threat response capability
Physical	Requirements for facilities, equipment and lines of communication
	Protection of sensitive information
Cyber and IT	Protection of wired and wireless networks
	Firewall assessments
	Process control system security assessments

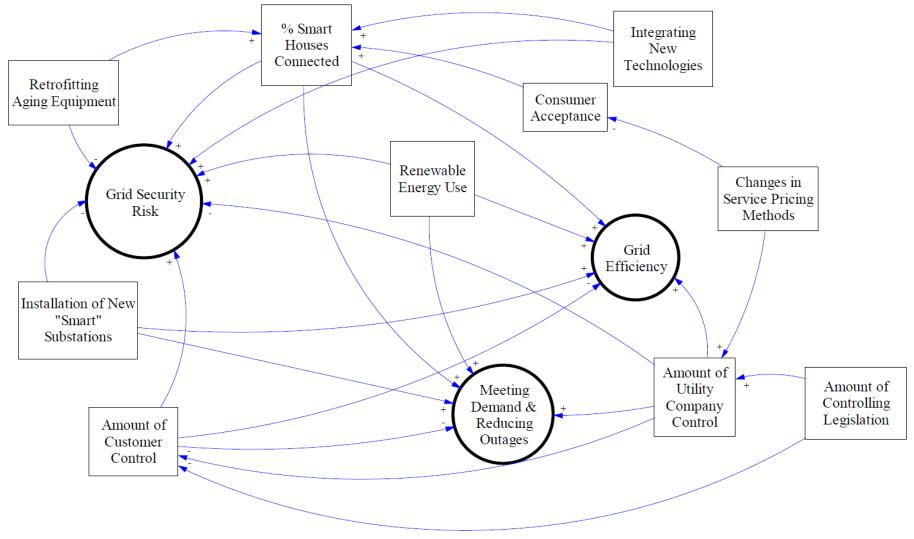


Assessment & Prioritization:

A Composite Spider Diagram to Display Security Indices



Smart Grid Interdependencies Security, Efficiency, and Resilience






Fast Power Systems Risk Assessment

1987 2010 **Connection Machine 2** \$5,000,000 \$350 Only a dozen 100 million built sold



Fast Power Grid Simulation



CRAY Supercomputer

<image>


Nvidia GeForce GPU card for PC

Use Nvidia GeForce GPU card to gain 15 times faster power flow calculation on PC



THE NATIONAL PLAN FOR RESEARCH AND DEVELOPMENT IN SUPPORT OF CIP

• The area of self-healing infrastructure has been recommended by the White House Office of Science and Technology Policy (OSTP) and the U.S. Department of Homeland Security (DHS) as one of three thrust areas for the National Plan for research and development in support of Critical Infrastructure Protection (CIP).





IEEE.org | IEEE Xplore Digital Library | IEEE Standards Association | Spectrum Online | More IEEE Sites



IEEE: The expertise to make smart grid a reality

IEEE Smart Grid → Search			
∲IEEE	Search		
IEEE STANDARDS ASSOCIATION	You searched for storage in the smart grid category		
	storage	Search ×	
Now Available!	About 354 results (0.19 seconds)		
Smart Grid Metering Standards What Next for Energy Storage? - IEEE Smart Grid Prospects for wide integration of energy storage into grid systems will be enhanced with the development of market mechanisms that allow for coordinated			
	Energy storage can contribute to the smart grid by facilitating integration of renewable sources and provision of important ancillary services. At the same time,		
	Substation-Scale and Community Energy Storage - IEEE Smart Grid		
	Energy storage systems, essential for balancing dynamic sources and loads across electric power grids world	wide, can	



The Connected City: Trends and Developments Driving Smart City Innovation

- A "Smart City" is more than just high-tech infrastructure - it's about advancing our society.
- Improving human condition and advancing the civilization that we often take for granted ... As engineers, we enable better quality of life for people
- The whole idea of a smart city is not just about power or buildings. It's about the whole ecosystem-how you educate people, how you empower people, the economic growth it can bring and what opportunities it can bring.



© Regents of the University of Minnesota. All rights reserved worldwide. No part of this presentation may be reproduced in any form without prior authorization.

The Connected City: Trends and Developments Driving Smart City Innovation





"The Connected City: Trends and Developments Driving Smart City Innovation," produced by MIT Technology Review and IEEE Collabratec.... vision, efficient use of technology, an environment that attracts a talented workforce, and an enabling infrastructure. Everything we do is geared towards that vision.





© Regents of the University of Minnesota. All rights reserved worldwide. No part of this presentation may be reproduced in any form without prior authorization

Clean Slate Designs

MOVING AWAY FROM CENTRAL POWER

Asset management evolves as microgrids play various roles

BY MASSOUD AMIN, Institute of Electrical and Electronics Engineers (IEEE)

FEATURE | ASSET MANAGEMENT PLAN

icrogrids, as many readers are aware, are small power systems of several megawatts (MW) or less in scale that possess three priautonomous load centers and the capability to operate interconnected with or islanded from a larger grid. These small-scale systems offer a variety of benefits in the Smart Crit de ra.

Microgrids that localities build to serve campuses, communities, and cities can contribute to Smart Grids sustainable benefits. They are wonderful examples of the 'think globally, act locally' principle. They draw their energy from locally available, preferably renewable, resources. They use Smart Grid technologies to continually monitor customer demand and they can enable innovative pricing and other programs to manage the load and encourage customers to conserve energy. Moreover, microgrids can export and sell excess capacity back to the grid, in support of high-voltage (100kV-800kV) builk power systems.

Depending on local demand and available, local power resources, microgrids can be almost entirely self-sustaining. In fact, in most applications they can produce as much energy as they consume and generate "zero net" carbon emissions. Were building a microgrid at the University of Minnesota Morris (UMM) campus that uses biomass from nearby farms, as well as solar and wind resources.

Thus, microgrids are akin to and supportive of Smart Grids with regard to the potential to substantially reduce energy consumption and CO2 emissions. In fact, CO2 emissions alone could be reduced by 58 percent by 2030, compared to 2005 emissions, if Smart Grids, aided by microgrids, were to become the norm.

44 | JANUARY/FEBRUARY 2014

Certainly, the 450.000-mile-long, high-voltage North American power grid backbone, which is 97 percent efficient, needs to be strengthened with HVDC lines that can integrate wind, solar and other domestic energy resources—including microgrids—into the centralized grid. The upgraded backbone, combined with microgrids, will help us meet our goals for an efficient and eco-friendly electric power system that relies less on fossil fuels. To achieve these goals, microgrids will need to be managed for optimal performance, security and resilience, whicher by a utility or a third party seekingenergyselfsufficiency for financial or reliability reasons. Furthermore, it is possible to connect multiple microgrids in a cellular architecture to increase reliability, redundancy, and resiliency, which can serve utilities, endusers and society as extreme weather and other anomalous events stress the high-voltage erid.

In a "cellular power network", each microgrid possesses numerous independent, intelligent, decision-making agents in a multi-agent architecture. These intelligent agents gather and exchange information with each other in real-time or near real-time in order to provide coordinated protection and to optimize system performance.

Asset management in this context requires more than just the sensors that enable condition-based maintenance, asis the case elsewhere on the grid. Asset management means understanding how a cellular power network behaves and how it can be managed and maintained for optimal performance.

Thus, asset management, when applied to microgrids, will become a more flexible concept as microgrid sensors and controls reach beyond each individual microgrid to communicate with other, similarly equipped microgrids. In fact, asset management in the microgrid context will depend greatly on how the microgrid is configured and the role it plays. The success of asset management for microgrids also depends on economies of scale; as microgrids proliferate, their components presumably will drop in price. We will further explore market drivers in a moment.

Read our Expanded Digital Magazine: www.electricity-today.com



"locality" for an autonomous microgrid implies that it operates with maximum independence from other microgrids and minimal interdependencies. To place this notion of autonomy in context: a cellular power network is a large-scale dynamic-topology power network composed of autonomous microgrids that each exhibit eff-imiliar poperties to enable scale-up, but which can default to locality to continue functioning if and when other microgrids the network fail.

The architecture for the autonomous microgrids and microgrid assemblies being modeled in my research is based on a multi-agent archtecture for operating cellular power networks. In the architecture, each autonomous microgrid, and resulting cellular power network, is composed of numerous independent, intelligent, decision-making agents. These intelligent agents gather and exchange information with each other in realtime or near real-time in order to provide coordinated protection and to optimize swetem performance.

We have tested micrografts that incorporate a dynamical systems perspective of threat and uncertainty to investigate the performance of the mult-agent architecture for autonomous microgrids and microgrid assembles as part of cellular power networks. As opposed to the computer science perspective that focuses on securing information, the focus of this work is on analyzing the actions or dynamics of network components and their overall management. The goal of such assessment is to determine the expected performance of such systems, including the effects of failure, repair, contention for resources, attacks and other uncertainties. Again, asset management in this fluid, network environment must remain a leable concept.

Simulation models capture detailed system behavior, but they require a great deal of time to run. A na hytical models, in contrast, create an abstraction of the system, but once set up, they make it easier and faster to carry out tradeoff studies, perform sensitivity analyses, and compare design a lematives.

CURRENT RESEARCH

Research that serves the Smart Grid will also benefit microgrids. During the past two decades, my research efforts have focused on a better understanding of the true dynamics of complex and interdependent energy and communications networks and their economics in order to enable stronger, greener, more secure and smarter power grids—whether they're large and centralized or small and local in nature, such as microgrids.

48 | JANUARY/FEBRUARY 2014

Our on-going R&D projects include work on distribution system automation, security and realience, smart power delivery and utilization systems and cyber-physical security: Or patricular relevance to microgrids, we also have a project focused on security analyses of autonomous microgrids which includes analysis, modeling, and simulation of failure scenarios and development of attack-resistant architectures.

The objective of this cluster of projects is to model, design, and develop reconfigurable and distributed smart energy systems supported by secure sensing/wireless communication network overlay and fault-resilient, real-time controls. The results will aid in the development of Smart Grids and microgrids.

In fact, university microgrid projects offer very practical environments for testing Smart Grid systems. Our Smart Grid Assessments for communities at the UMM compus and UMore Parkis a case in point. Building and managing our own microgrid provides direct experience on microgrid management and it serves as a bet dod for onsmure- and community-scale Smart Grid-related innovations. These projects engage faculty, postdoctoral students, researchers, undergraduates, and consumers from across the local community, as well as utilities from a wider Smart Grid coalition in Minnerota.

FAMOUS LASTWORDS

Recent disruptions of high-voltage grids and traditional distribution systems—Hurricane Sandy's first anniversary just passed —illustrates that if electricity supplies were not so dependent purely on centralized power plants and assets, and on the oneway flow of electrons and information, then customers would experience greater electrical reliability. That, in a nutshell, is the promise of microgrids **Ef**

Dr. Massoud Amin directs the Technological Leadership Institute (TLI) at the University of Minnesota. At TLI. Dr. Amin leads university staff and faculty, in conjunction with industry executives and government officials, to develop local and global leaders for over 400 technology enterprises.

Read our Expanded Digital Magazine: www.electricity-today.com



FEATURE | STATE OF INDUSTRY

BY MASSOUD AMIN, IEEE Smart Grid, University of Minnesota

the Smart Grid's contributions to improving electric utilities' means of monitoring the condition of assets, providing enhanced situational awareness, and faster actionable intelligence have transformed the power industry's concept of asset management from a largely passive, timebased approach to a more proactive, condition-based assessment.

Condition-based asset management offers a big leap in accuracy, improved and, therefore, greater power grid reliability, as it is a sounder method for asset maintain/repair/replace strategies and related investments. Unfortunately, this "new" approach remains wholly inadequate to meet the challenge.

As the Smart Grid has evolved, so has the need for a much more robust and wide-ranging view of the critical nature of our power infrastructure and how to best manage it. Currently, condition-based asset management is simply one aspect of a more holistic quality management approach that weighs the relative risks and economics of asset maintenance, repair, and replacement to advance end-to-end power grid reliability, resilience, security, and modernization.

This holistic approach will require new, strategic alliances between the public and private sectors in which carrots are used more often than sticks. Moreover, it will require utilities to transform their cultures and organizations and, possibly, adopt new business models to monetize new services and achieve savings.

electric power sector is uniquely foundational to every sector of our economy and quality of life. Virtually every crucial economic and social function in modern society depends on the secure, reliable delivery of electric energy thus the urgent need for best

Applying limited resources to critical infrastructure

practices in the operation of power and energy infrastructures. With a largely aging power infrastructure in the United States—particularly underground city networks-and limited resources to address the issue, we need a rational, evidence-based foundation for its operational integrity and security.

Trends such as urbanization, the power grid's interdependencies with other infrastructures (for example, water, gas, telecommunications) the extreme weather events that come with global climate change and the advent of terrorism all bring added urgency to our collective challenge.

The approach outlined in this feature is based on the familiar trio of technology, policy, and standards, but it also embraces a completely new outlook. by all stakeholders towards our power infrastructure. Therefore, this feature closely reflects a report that an IEEE Joint Task Force provided to the US. Department of Energy (DOE) in the summer of 2014 on high priority issues for the White House's Quadrennial Energy Review (QER) to guide U.S. energy policy.

A GROWING NEED

In the U.S., the average system age is 40 to 60 years old. Fully 25 percent of our power assets are of an age in which condition is a concern. Power infrastructure build-outs in the U.S. largely ended in the 1980s. Moreover, according to the recently published book, "Aging Power Delivery Infrastructures", the current focus is on the maintenance and modernization of existing infrastructure, and maintenance needs alone are expected to double over the next two decades.



48 | JANUARY/FEBRUARY 2015

FREE Subscription: www.electricity-today.com



PRACTICAL STEPS

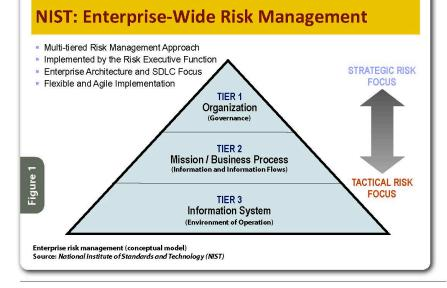
Achieving hardening and resiliency on the ground should be based on a particular utility's customers' needs, its legacy systems, location, and technology roadmap. Given the disparities between individual utilities, it is difficult to generalize, but a few universal concepts are worth discussion. Never forget that "resiliency" and "customers' needs" also cover the timely notification, through customers' preferred channels, of estimated time to restoration, which increases customer satisfaction.

Risk assessment of existing assets provides a data-based identification of weaknesses and a means of prioritizing maintenance, repair and replacement. Component and system failures are difficult to predict. However, it is possible to identify the components that, as a result of their location, configuration and electrical characteristics, pose the greatest risk for large-scale outages. Understanding these vulnerabilities can guide power grid investments.

Because the risk landscape is dynamic, risk assessment must be a perennial task. Additionally, adaptation strategies will shift as a utility invests in new technologies and operational practices change. Current and future investments in advanced metering infrastructure and distribution automation signal the beginning of a multi-decade, multi-billion-dollar effort to achieve an intelligent, secure, resilient, and self-healing system. The risk landscape will change as the power grid evolves.

Fortunately, risk assessment methods are well established, and they can be tailored to specific circumstances. Three figures offer insights related to this task. Figure 1, from the National Institute of Standards and Technology (NIST), provides a conceptual model for enterprise risk management.

Figure 2 is based on an adaptation of Dr. Steve Lee's work at EPRI on probabilistic risk assessment (PRA) as a part of the EPRI Grid Operations and Planning Task Force's Power Delivery Reliability Initiative, and my published works entitled, "Fast Look-ahead Simulation, Modelling and Validation, January 2001 to May 2003".



50 | JANUARY/FEBRUARY 2015

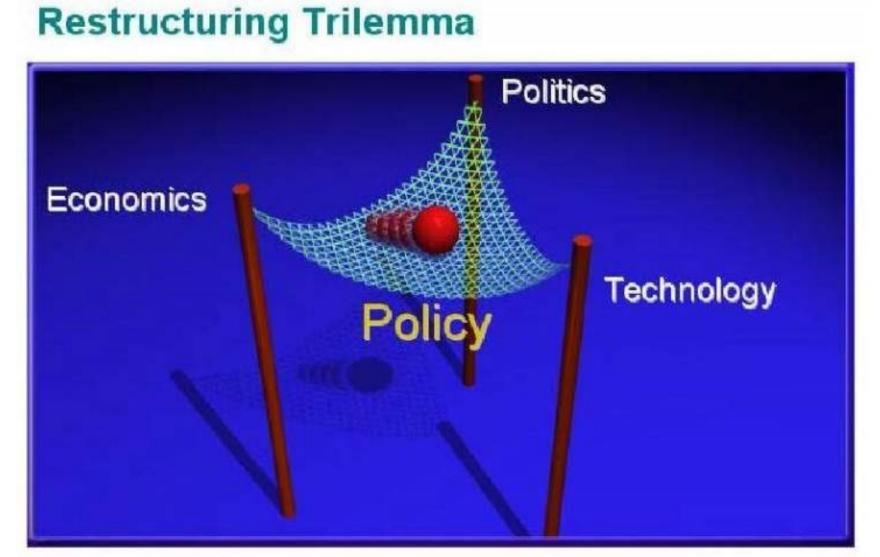
FREE Subscription: www.electricity-today.com



© Regents of the University of Minnesota. All rights reserved worldwide.

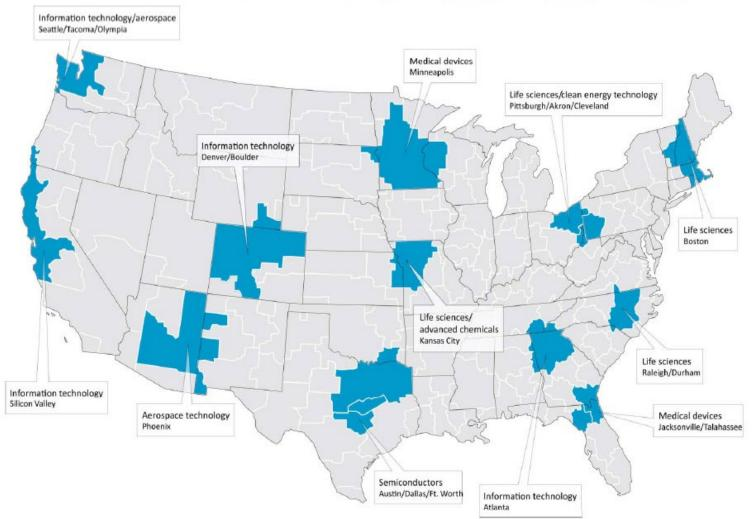
No part of this presentation may be reproduced in any form without prior authorization

Unresolved Issues Cloud Planning for the Future





"Geography of Innovation"



*Source: Cluster Mapping Project, Institute for Strategy & Competitiveness, Harvard Business School



Global Transition Dynamics: Integrated Systems Science for Understanding of Full Impacts of Decision Pathways

Social evelopme, Science Electrification provides the essential foundation to transform global economies for sustainable development.

Albert Einstein's Advice for Scientists ... on Intellectual Pursuits

"Concern for man himself and his fate must always constitute the chief objective of all technological endeavors... in order that the creations of our mind shall be a blessing and not a curse to mankind. Never forget this in the midst of your diagrams and equations."

(from address at Cal. Tech. On February 16, 1931; quoted in NYT, February 17 and 22, 1931; and page 247 of Calaprice's book)



